The impact of adjuvant atorvastatin therapy on communityacquired pneumonia outcome: a prospective study of clinical and inflammatory responses in relation to mortality reduction

Yasser M. Mohamed^a, Ashraf M. Madkour^a, Rehab M. Mohammed^a, Mohamed G. El-Shiekh^b

Introduction In treatment of pneumonia, new drugs besides antibiotics are investigated; especially statins with their anti-inflammatory, immunomodulatory, and antioxidant effects.

Objective The aim was to determine whether or not adjuvant atorvastatin could improve 30-day mortality, and clinical and inflammatory outcomes of community-acquired pneumonia (CAP).

Patients and methods This is a prospective study, in which 47 CAP patients were randomized into: statin naive, n=23 (received antibiotics according to guidelines) and statin users, n=24 (received antibiotics according to guidelines +atorvastatin 40 mg daily for 30 days). Total leukocytic count and C-reactive protein (CRP) were measured, pneumonia severity index was estimated on the first day and on the seventh day, and length of hospital stay and mortality were also recorded.

Results Statin users showed statistically significant reduction of CRP (P=0.049) and significantly shorter hospital stay (P<0.001). No statistically significant difference on comparing both groups as regard the reduction magnitude of

Introduction

Although pneumonia is one of the oldest welldescribed diseases, and despite the revolutionary impact of antibiotics on pneumonia-related mortality and morbidity, lower respiratory tract infection LRTI (including pneumonia) remain among the top 3 killers worldwide, and one of the top 10 killers in Egypt [1,2].

Since the 1950s to the 20th century, only a few antibiotics have been added to the treatment of arsenal of infections, without any new drug class other than antibiotics being added in the last 70 years [3].

That is why; the use of anti-inflammatory drugs as adjuvant therapy with antibiotics is taking a reasonable share of research in the field of sepsis and inflammatory diseases; the agents used so far include corticosteroids, statins, macrolides, angiotensin converting enzyme inhibitors, and toll-like receptor antagonists [3].

Statins with their powerful anti-inflammatory, immunomodulatory, and antioxidant properties make them candidate members to be used in the management of sepsis and different types of infections including pneumonia [4]. total leukocytic count (P=0.406), pneumonia severity index (P=0.325), and mortality (P=0.489).

Conclusion Incorporating atorvastatin therapy with antibiotics compared to antibiotics alone in the treatment of CAP showed significantly lower CRP levels, shorter hospital stay, but no impact on mortality reduction.

Egypt J Bronchol 2019 13:249–257 © 2019 Egyptian Journal of Bronchology

Egyptian Journal of Bronchology 2019 13:249–257

Keywords: atorvastatin, inflammatory markers, pneumonia

^aDepartment of Chest Diseases, Ain Shams University, ^bDepartment of Chest Diseases, General Organization of Institutes and Teaching Hospitals, Cairo, Egypt

Correspondence to Rehab M. Mohammed, MD, PhD, 54 Abdel Rahman Elrafaey Street, El Hegaz Square, Heliopolis, Cairo 11786, Egypt. Tel: +20 122 3012 0418; e-mail: dr.rehabmaher@gmail.com

e-mail: dr.renabmaner@gmail.com

Received 6 June 2017 Accepted 14 August 2018

Aim

The aim was to evaluate whether or not adjuvant atorvastatin could improve the outcomes of community-acquired pneumonia (CAP) as regards 30-day mortality (primary outcome), the change from baseline in total leukocytic count (TLC) and C-reactive protein (CRP), and pneumonia severity index (PSI) after 7 days of treatment, as well as length of hospital stay (secondary outcomes).

Patients and methods

Study population

This 1 : 1 randomized, prospective, interventional trial was conducted in Ain Shams University hospitals form October 2013 to October 2016.

Ethical approval was granted by the ethical committee of scientific research, Ain Shams University, Faculty of Medicine. Informed written consent was obtained

This is an open access journal, and articles are distributed under the terms of the Creative Commons Attribution-NonCommercial-ShareAlike 4.0 License, which allows others to remix, tweak, and build upon the work non-commercially, as long as appropriate credit is given and the new creations are licensed under the identical terms.

from all patients or their next of kin prior to enrollment.

Patients were included in the study if they had CAP, with PSI greater than 70 'class III or more', defined as evidence of acute respiratory illness, and radiographic findings consistent with pneumonia developing either in the outpatient setting or within 48 h of admission.

Patients were excluded if allergic to statins, or had treatment with one or more doses of a statin within 30 days prior to admission, had history of ileal bypass, baseline aspartate transaminase (AST) and/or alanine transaminase (ALT) more than three times the upper limits of normal (ULN), baseline creatine phosphokinase (CPK) more than 3 times the ULN, increased CPK (over five times the upper limit) during hospitalization, or if already receiving potentially interacting ketoconazole, itraconazole, drugs: cyclosporine, niacin, verapamil, gemfiborzil, and ezetimibe.

Study protocol and intervention

Eligible patients were randomized to either: 'statin naive patients' (N=23), who received empirical antibiotics initially according to the guidelines of the Egyptian Scientific Society of Bronchology 2012 and then tailored according to the culture and sensitivity results; or the interventional group: 'statin users' (N=24) received empirical antibiotics initially according to the guidelines of the Egyptian Scientific Society of Bronchology 2012 and then tailored according to the culture and sensitivity results, plus atorvastatin 40 mg/day starting the day of diagnosis and till the end of 30-day follow-up period. Informed written consent was obtained from all patients or their next of kin prior to enrollment.

On admission, the following laboratory and imaging investigation were performed for all participants: complete blood count (CBC), CRP, urea, creatinine, AST, ALT, CPK, oxygen saturation or arterial blood gases whenever needed, random blood glucose, sputum culture and sensitivity, chest computerized tomography (whenever needed), and calculation of PSI (Table 1) [5]. CBC, CRP, CPK, PSI were repeated on the seventh day. Length of hospital stay and mortality after 30 days of diagnosis were also recorded (Fig. 1).

Study outcomes

The primary outcome was 30-day mortality. However, the change from baseline in TLC, CRP, and PSI after

Table 1 Pneumonia severity index

Table T Pheumonia seventy index				
Characteristics	Points assigned			
Demographic factor				
Age (years)				
Men	10			
Women				
Nursing home resident	+10			
Coexisting illnesses				
Neoplastic disease	+30			
Liver disease	+20			
Congestive heart failure	+10			
Cerebrovascular disease	+10			
Renal disease	+10			
Physical examination findings				
Altered mental status	+20			
Respiratory rate >30/min	+20			
Systolic blood pressure <90 mmHg	+20			
Temperature $<35^{\circ}C$ or $\ge 40^{\circ}C$	+15			
Pulse ≥125/min	+10			
Laboratory and radiographic findings				
Arterial pH $<$ 7.35	+30			
Blood urea nitrogen ≥30 mg/dl	+20			
Sodium <130 mmol/l	+20			
Glucose ≥250 mg/dl	+10			
Hematocrit <30%	+10			
Partial pressure of arterial oxygen <60 mmHg or oxygen saturation <90%	+10			
Pleural effusion	+10			

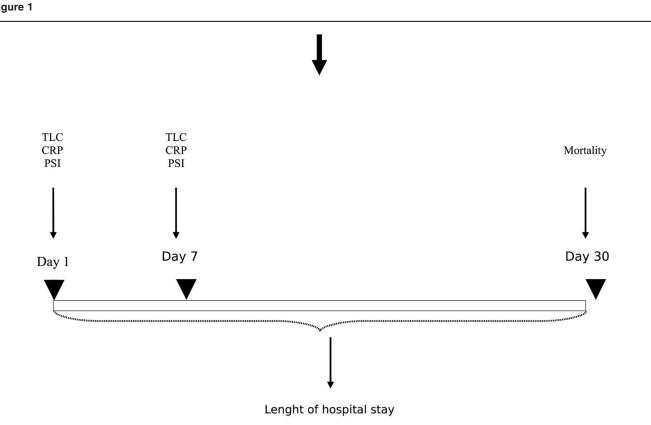
Class I: <50), class II: 51–70, class III: 71–90, class IV: 91–130, class V: >130 [5].

7 days of treatment, as well as length of hospital stay were the secondary outcomes.

Statistical analysis

Baseline characteristics were analyzed using Student's t test (for continuous variables) and χ^2 -test or Fisher's exact test (for categorical variables).

Normality and homogeneity of variances were done using Shapiro-Wilk test and Levene's test, respectively. Two-way mixed-design analysis of variance was applied for repeated measures analysis (TLC, CRP, and PSI), where treatment×time interactions were tested by using Pillai's trace. In analyses, treatments these the (antibiotics +atorvastatin vs. antibiotics alone) were regarded as between-subject factors, and time with 2 timepoints (baseline and 7 days of the intervention) was considered a within-subject factor. To identify within-group differences (before and after 7 days of intervention), we used paired-samples t tests. Length of hospital stay comparison was performed applying Mann-Whitney U-test. Precise mortality analysis with univariate and multivariate logistic regression was not possible because of small numbers.



Study chart.

Results

Among 53 patients enrolled in the study, three patients had PSI less than 70, two patients had baseline CPK level more than three times the ULN, and one patient had baseline AST and ALT more than three times the ULN; all of them were excluded, leaving 47 patients for the analysis (Fig. 2).

Baseline characteristics

The demographics and baseline characteristics of the entire study population are presented in Table 1, where there was no statistically significant difference as regards age, sex or comorbidities (apart from chronic kidney disease that was almost significant), and baseline TLC, CRP, and PSI between statin users and statin naive patients (Table 2).

Outcomes

Reduction in TLC was statistically significant (P < 0.001) from day 1 to day 7, but not significantly (P=0.921) different between the two treatment groups, with no significant interaction (P=0.406) between time and treatment type; which means TLC was reduced from day 1 to day 7 with antibiotics independent of atorvastatin inclusion in the treatment (Table 3).

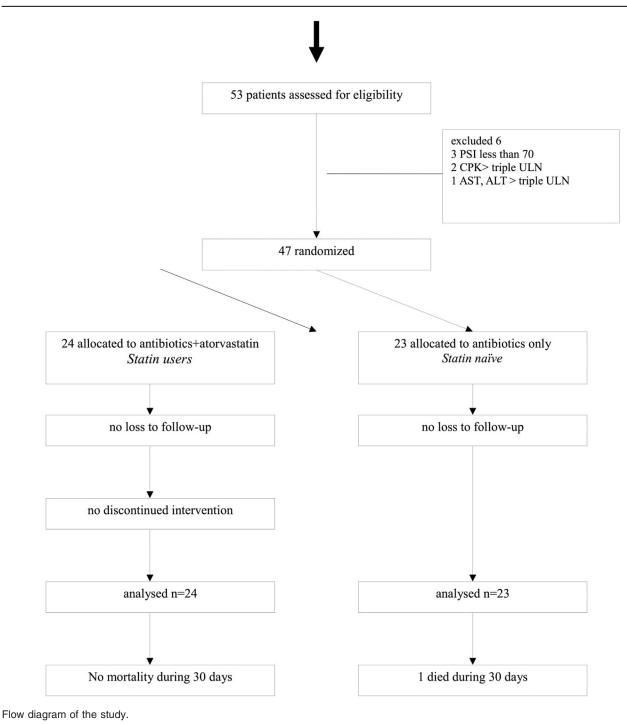
When two-way mixed-design analysis of variance was applied in case of CRP (Table 3), it revealed that CRP was reduced significantly (P < 0.001) over time, with no statistically significant difference (P=0.145) between the treatment groups, but significant interaction (P=0.049) between time and treatment type; which means that atorvastatin inclusion in the treatment of pneumonia resulted in significantly lower CRP levels (Fig. 3).

In case of PSI, it was also reduced significantly (Table 3; P < 0.001) from day 1 to day 7, but with no significant (P=0.147) difference between the treatment groups or interaction (P=0.325) between time and treatment type, which means - as the case in TLC - PSI decreased from day 1 to day 7 with antibiotics independent of atorvastatin inclusion in the treatment (Fig. 4).

The length of hospital stay was shorter in statin users (7 ± 2 days) as compared statin naive patients (14 ± 7 days). Such reduction in hospital stay duration induced by statin addition was statistically highly significant (P<0.001) (Fig. 5).

Finally, with regard to 30-day mortality outcome, there was no statistically significant difference (P=0.489) between the two groups (only one mortality case in statin naive patients). Precise mortality analysis with univariate and multivariate logistic regression could not be performed because of less number of mortalities.





Discussion

In this prospective case–control study, we investigated whether or not adjuvant atorvastatin could improve the outcomes of CAP.

Most previous studies were retrospective or prospective observational studies, and most of the few interventional studies were examining the outcome in sepsis (not in pneumonia) and in patients already on statin therapy for other indications [6,7]. The agent most widely used in clinical trials was simvastatin [8–14]. With a dose range of 20–80 mg, which at its maximum dose of 80 mg is less potent [moderate intensity in terms of low density lipoproteins (LDL) reduction] than atorvastatin 40 mg (high potency), plus the high incidence of myopathy with this dose culminated to the food and drug administration (FDA) recommending against prescription of this dose [15]. Moreover atorvastatin is widely available, cheaper, and almost of equal potency to the most

Table 2 Base	eline characteris	stics of recrui	ited patients
--------------	-------------------	-----------------	---------------

Characteristics	Total (N=47)	Statin user (N=24)	Statin naive (N=23)	P value
Age	51±16	53±15	49±16	0.4
Male	30 (64)	13 (54)	17 (74)	0.2
Female	17 (36)	11 (46)	6 (26)	
Comorbidities				
Chronic pulmonary disease	6 (13)	5 (21)	1 (4)	0.2
Cerebrovascular	4 (9)	2 (8.3)	2 (8.7)	1
Immunocompromised ^a	4 (9)	3 (13) ^a	1 (4) ^b	0.3
Congestive heart failure	5 (11)	2 (8)	3 (13)	0.7
Chronic kidney disease	4 (9)	0	4 (17)	0.051
Chronic liver disease	4 (8.5)	2 (8.3)	2 (8.7)	1
TLC on day 1	11.9±5.1	12.3±5.5	11.5±4.8	0.6
CRP on day 1	212±152	211±159	211±147	1
PSI on day 1	110±38	108±41	111±36	0.8

Data are presented as mean±SD or number of cases (percentage of the total count of the respective group). CRP, C-reactive protein; PSI, pneumonia severity index; TLC, total leukocytic count. ^aSystemic lupus erythematosus on steroids, acute leukemia, and kidney transplant on immunosuppressives. ^bCrone's disease on infliximab.

Table 3 The effect of time, as well as treatment on total leukocytic count, C-reactive protein, and pneumonia severity index among the studied groups

	First day of treatment		Seventh day of treatment		Two-way ANOVA (P values)		
	Statin user (<i>N</i> =24)	Statin naive (<i>N</i> =23)	Statin user (<i>N</i> =24)	Statin naive (<i>N</i> =23)	Time effect	Treatment effect	Time×treatment interaction
TLC×10 ³ / ml	12.3±5.5	11.5±4.8	8.2±3.3*	8.8±4.4	<0.001	0.921	0.406
CRP (mg/ I)	211±159	211±147	27±26 ^{†,*}	72±69*	< 0.001	0.145	0.049
PSI [†]	108 (±41)	111 (±36)	64±28*	81±36*	< 0.001	0.147	0.325

ANOVA, analysis of variance; CRP, C-reactive protein; PSI, pneumonia severity index; TLC, total leukocytic count. *P<0.001 [compared to same treatment on first day (within-subjects effects), simple main effects following two-way ANOVA]. *P<0.01 [compared to antibiotic on the same day of treatment (between-subjects effects), simple main effects following two-way ANOVA].

potent, but more expensive member (rosuvastatin) [16,17].

We found profound reduction in CRP levels, significant shortening of hospital stay, non statistically significant difference in reduction of TLC count and pneumonia score, and finally no effect on mortality after 30 days of pneumonia diagnosis.

Our finding of nonsignificant difference in TLC reduction with atorvastatin over the time was consistent with the findings of the only available study, shedding light on TLC reduction in different types of infection including pneumonia (that represented the largest proportion of the study population, 51%) [18].

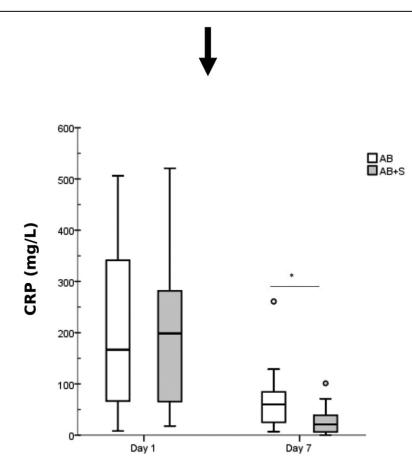
Incorporating atorvastatin with antibiotics in the treatment of patients with pneumonia resulted in undeniable statistically significant reduction of CRP levels after 7 days of treatment. This finding is reported for the first time in pneumonia and is consistent only

with the finding reported by Craig *et al.* [11], who investigated simvastatin effects in acute lung injury, where sustained CRP reduction was observed on day 12 only in patients receiving statins.

Similarly, Steiner *et al.* [14] reported significantly lower plasma and BAL CRP level in healthy volunteers pretreated with statin for 4 days before intravenous administration of lipopolysaccharide antigens, coinciding with Shyamsundar *et al.* [12] who confirmed this finding, but this time after inhalation challenge with lipopolysaccharide antigens.

On the contrary, Viasus *et al.* [8] found no significant reduction of CRP after starting statin therapy in patients with CAP. That may be explained by the shorter duration and different type of statin therapy, 'simvastatin 20 mg for 4 days' and earlier estimation of CRP level, 'after 2 days versus 7 days', in the present study. The same was reported by Kruger *et al.* [6], but this time in patients with severe sepsis. This discordance may be attributed to using lower dose of atorvastatin, 20 mg.





C-reactive protein (CRP). Shown are CRP levels in patients receiving antibiotic (AB, white boxes) or antibiotic+atorvastatin (AB+S, gray boxes) on the first day (left) and on the seventh day (right) of treatment. Boxplots show median (middle line) and first and third quartiles (bottom and top of the box, respectively) with whiskers show minima and maxima within 1.5 interquartile range. AB, antibiotic; AB+S, antibiotic+atorvastatin. *P<0.01.

For PSI, atorvastatin showed no added benefits over antibiotics alone, and no up-to-date studies assessed pneumonia score reduction over time with statin therapy, except for only one study which compared the time to clinical stability in CAP patients after receiving antibiotics plus simvastatin (20 mg for 4 day) versus antibiotics alone, where the mean time to clinical stability was almost equal (3 days) [8].

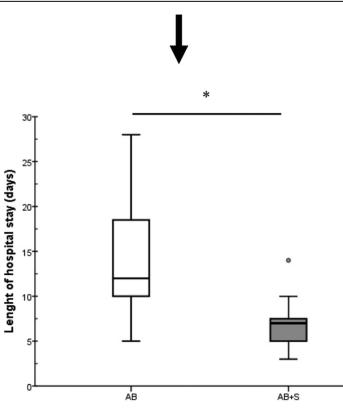
Shorter hospital stay with atorvastatin also showed significant reduction as CRP reduction. This was in line with a large observational study conducted by Mortensen *et al.* [19], including 11 498 patients with pneumonia, confirming that prior use of statins resulted in significantly shorter hospital stay.

On the other hand, Havers *et al.* [20] found that prior and continued statin use did not affect the hospital stay in patients with CAP, but this could be probably because of selection of older age group (61% above 65 years vs. 27% in this study) and more comorbidities (46 vs. 18% for chronic pulmonary diseases, 24 vs. 10% for kidney disease, 17 vs. 12% for immunocompromised and cerebrovascular disease), when compared to our study. Introducing atorvastatin therapy in patients with sepsis was also not associated with shorter hospital stay [6,7].

As previously stated, adjuvant atorvastatin therapy improved the patient's inflammatory markers (in terms of CRP), and while such effect was well reflected by a reduced length of hospital stay, it did not translate into any improved survival within 30 days of diagnosis even after controlling for important mortality predictors in the study.

This finding is consistent with the results of the only interventional study investigating the effect of statin therapy on 28-day mortality in case of ventilator associated pneumonia (VAP) and found no improved survival [10].

Another large study – observational – concluded that statins are not associated with reduced mortality in CAP patients [21].



Pneumonia severity index (PSI). Shown are PSI scores in patients receiving antibiotic (AB, white boxes) or antibiotic+atorvastatin (AB+S, gray boxes) on the first day (left) and on the seventh day (right) of treatment. Boxplots show median (middle line) and first and third quartiles (bottom and top of the box, respectively) with whiskers show minima and maxima within 1.5 interquartile range. AB, antibiotic; AB+S, antibiotic +atorvastatin.

On the other hand, improved survival with reduced mortality was observed by Kruger *et al.* [6] when atorvastatin was initiated in patients with severe sepsis and prior statin use.

Moreover, reduced mortality with statin therapy was insisted upon in a large number of observational studies and meta-analyses. Bruyere *et al.* [9] concluded that continued statin use in suspected VAP patients with prior statin use resulted in better survival after correcting for potential confounders.

Cheng *et al.* [22] conducted a meta-analysis supporting the idea that statin users had less mortality caused by pneumonia.

Nielsen *et al.* [23] performed a large prospective observational study, indicating that current statin use is associated with lower 30-day mortality caused by pneumonia.

Mortensen *et al.* [19] proved in a retrospective observational study that prior, as well as in-patient statin use was associated with reduced pneumonia-related 30-day mortality.

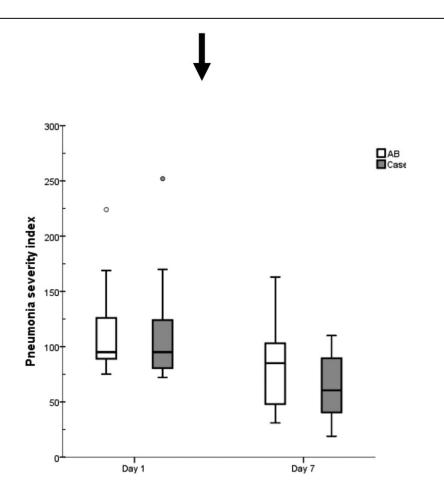
Significant findings in our study can be explained by the pleitropic effects of statins (effects unrelated to their antidyslipidemic properties) that have clear implications on many aspects of the inflammatory cascade [4].

The pleitropic effects of statins include antiinflammatory, immunomodulatory, antioxidants, anticoagulant, and vascular effects, and each of them has a role in the inflammatory process [24].

The anti-inflammatory effect is related to inhibiting the formation mevalonate with its subsequent nonsterol derivatives that are responsible for posttranslational modification of important secondary messenger proteins (small GTPases) – Ras proteins – that are associated with important downstream effectors such as nuclear factor- κ B that stimulates production of cytokines, chemokines, adhesion molecules, and acute phase proteins [4].

Potential limitations of this study such as small number of patients and larger number of recruited patients combined with exclusion of potential confounders such as immunosuppression would make it easier for mortality impact to be more evident.





Length of hospital stay. The duration of hospitalization in patients receiving antibiotic (AB, white box) or antibiotic+atorvastatin (AB+S, gray box) is shown. Boxplots show median (middle line) and first and third quartiles (bottom and top of the box) with whiskers show minima and maxima within 1.5 interquartile range. *P<0.001 by Mann–Whitney *U*-test. AB, antibiotic; AB+S, antibiotic+atorvastatin.

In conclusion, incorporating atorvastatin therapy with antibiotics in the treatment of CAP resulted in significantly lower CRP levels that were well reflected by shorter hospital stay when compared with using antibiotics alone, but it did not affect mortality reduction.

Financial support and sponsorship Nil.

Conflicts of interest

There are no conflicts interest.

References

- 1 World Health Organization. 2017. *The top 10 causes of death*. Available at: http://www.who.int/mediacentre/factsheets/fs310/en/. [Accessed on 2017 Mar 19].
- 2 World Health Organization. 2012. WHO statistical profile. Egypt: WHO. Available at: http://www.who.int/gho/countries/egy.pdf. [Accessed on 2016 June 1].
- 3 Meijvis S, van de Garde E, rijkers G, Bos W. Treatment with antiinflammatory drugs in community acquired pneumonia. J Intern Med 2012; 272:25–35.
- 4 Terblanche M, Almog Y, Rosenson R, Smith T, Hackam D. Statins and sepsis: multiple modifi cations at multiple levels. *Lancet Infect Dis* 2007; 7:358–368.

- 5 Fine M, Auble T, Yealy D, Hanusa B, Eeissfeld L, Singer D, et al. A prediction rule to identify low-risk patients with community-acquired pneumonia. NEJM 1997; 336:243–250.
- 6 Kruger P, Bailey M, Bellomo R, Cooper D, Harward M, Higgins A, et al. A multicenter randomized trial of atorvastatin therapy in intensive care patients with severe sepsis. Am J Respir Crit Care Med 2013; 187:743–750.
- 7 Patel J, Snaith C, Thickett D, Linhartova L, Melody T, Hawkey P, et al. Randomized double-blind placebo-controlled trial of 40 mg/day of atorvastatin in reducing the severity of sepsis in ward patients (ASEPSIS Trial). Crit Care 2012; 16:R231.
- 8 Viasus D, Garcia-Vidal C, Simonetti A, Dorca J, Llopis F, Mestre M, et al. The effect of simvastatin on inflammatory cytokines in community-acquired pneumonia: a randomised, double-blind, placebo-controlled trial. BMJ Open 2015; 5:e006251–e006251.
- 9 Bruyere R, Vigneron C, Prin S, Pechinot A, Quenot J, Aho S, et al. Impact of prior statin therapy on the outcome of patients with suspected ventilatorassociated pneumonia: an observational study. Crit Care 2014; 18:R83.
- 10 Papazian L, Roch A, Charles P, Penot-Ragon C, Perrin G, Roulier P, et al. Effect of statin therapy on mortality in patients with ventilator-associated pneumonia. JAMA 2013; 310:1692–1700.
- 11 Craig T, Duffy M, Shyamsundar M, McDowell C, O'Kane C, Elborn J, et al. A Randomized clinical trial of hydroxymethylglutaryl– coenzyme a reductase inhibition for acute lung injury (The HARP Study). Am J Respir Crit Care Med 2011; 183:620–626.
- 12 Shyamsundar M, McKeown S, O'Kane C, Craig T, Brown V, Thickett D, et al. Simvastatin decreases lipopolysaccharide-induced pulmonary inflammation in healthy volunteers. Am J Respir Crit Care Med 2009; 179:1107–1114.
- 13 Novak V, Eisinger M, Frenkel A, Terblanche M, Adhikari N, Douvdevani A, et al. The effects of statin therapy on inflammatory cytokines in patients

with bacterial infections: a randomized double-blind placebo controlled clinical trial. *Intensive Care Med* 2009; **35**:1255–1260.

- 14 Steiner S, Speidl W, Pleiner J, Seidinger D, Zorn G, Kaun C, *et al.* Simvastatin blunts endotoxin-induced tissue factor in vivo. *Circulation* 2005; **111**:1841–1846.
- 15 FDA. Drug safety communication: new restrictions, contraindications, and dose limitations for Zocor (simvastatin) to reduce the risk of muscle injury. 2017. Available at: https://www.fda.gov/Drugs/ DrugSafety/ucm256581.htm. [Accessed on 2017 Jan 25].
- 16 Jones P, Davidson M, Stein E, Bays H, McKenney J, Miller E, et al. Comparison of the efficacy and safety of rosuvastatin versus atorvastatin, simvastatin, and pravastatin across doses (STELLAR* trial). Am J Cardiol 2003; 92:152–160.
- 17 Jones P, Kafonek S, Laurora I, Hunninghake D. Comparative dose efficacy study of atorvastatin versus simvastatin, pravastatin, lovastatin, and fluvastatin in patients with hypercholesterolemia (the CURVES study). *Am J Cardiol* 1998; 81:582–587.
- 18 Shankar-Hari M, Donnelly A, Pinto R, Salih Z, McKenzie C, Terblanche M, et al. The influence of statin exposure on inflammatory markers in patients with early bacterial infection: pilot prospective cohort study. BMC Anesthesiol 2014; 14:R106.

- 19 Mortensen E, Nakashima B, Cornell J, Copeland L, Pugh M, Anzueto A, et al. Population-based study of statins, angiotensin II receptor blockers, and angiotensin-converting enzyme inhibitors on pneumonia-related outcomes. Clin Infect Dis 2012; 55:1466–1473.
- 20 Havers F, Bramley A, Finelli L, Reed C, Self W, Trabue C, et al. Statin use and hospital length of stay among adults hospitalized with community-acquired Pneumonia. *Clin Infect Dis* 2016; 62:1471–1478.
- 21 Majumdar S, McAlister F, Eurich D, Padwal R, Marrie T. Statins and outcomes in patients admitted to hospital with community acquired pneumonia: population based prospective cohort study. *BMJ* 2006; 333:1–5.
- 22 Cheng H, Tang T, He Q, Huang L, Lin X, Chen M, et al. Beneficial effects of statins on outcomes in pneumonia: a systematic review and meta-analysis. *Eur Rev Med Pharmacol Sci* 2014; 18:2294–2305.
- 23 Nielsen A, Nielsen R, Riis A, Johnsen S, Sørensen H, Thomsen R. The impact of statin use on pneumonia risk and outcome: a combined population-based case-control and cohort study. *Crit Care* 2012; 16: R122.
- 24 Liao J, Laufs U. Pleiotropic effects of statins. Annu Rev Pharmacol Toxicol 2005; 45:89–118.